### KEDRON STATE HIGH SCHOOL



# International Student Handbook



### Contents

1.	Pı	rincipal welcome	5
2.	S	chool details	6
3.	A	dministration	6
4.	S	chool values	8
5.	ln	iternational team	9
6.	Eı	mergency contacts	11
	6.1.	During school hours	11
	6.2.	After school hours and on the weekends	11
	6.3.	Critical or life-threatening situations - dial Triple Zero (000)	12
7.	S	chool emergency and lock down procedure	12
8.	S	chool map and facilities	13
9.	0	rientation	14
	9.1.	Your Passport to Queensland App	15
	9.2.	Daily timetable	16
	9.3.	Orientation timetable	16
	9.4.	Orientation handouts	17
	9.5.	Site map	18
	9.6.	Assembly	18
	9.7.	Overseas student Meeting	19
1(	).	What to do when	19
	10.1	1. Late for school or class	19
	10.2	2. Leaving school during the day	19
	10.3	3. Feeling sick or unwell	20
	10.4	4. Wanting to change subjects	20
	10.5	5. Changing address or contact details	20
	10.6	6. Wanting to see a Guidance Officer	20
	10.7	7. Lost property	20
	10.8	3. Toilet access during class time	20
1	1.	Accommodation and welfare	20
	11.1	1. Care arrangements	20
	11.2	2. Living with a homestay family	21
	11.3	3. Curfews	22
12	2.	Culture shock	22

1.	2.1.	Culture shock	23
	12.1.	1. Honeymoon period	23
	12.1.2	2. Frustration/Distress period	23
	12.1.3	3. Adjusting period	23
	12.1.4	4. Acceptance/Autonomy period	23
1	2.2.	Expressing emotions	24
1	2.3.	Manners	24
13.	Co	ntact details	25
14.	ISF	Standard Terms and Conditions	25
15.	Vis	a Conditions	25
1	5.1.	Attendance	25
	15.1.	At risk of failing to meet attendance requirements	26
	15.1.2	2. Unsatisfactory attendance	26
1	5.2.	Course progress	27
	15.2.	1. Unsatisfactory course progress	27
	15.2.2	2. Formal intervention	27
1	5.3.	Behaviour	28
16.	Eng	glish as a Second Language or Dialect (EAL/D)	29
17.	Add	ditional study support programs	29
18.	Aca	ademic policy	29
19.	Leg	gal services	29
20.	Em	nergency and health services	30
2	0.1.	Overseas student Health Cover (OSHC)	30
21.	Ме	dical matters	31
2	1.1.	Health information	31
2	1.2.	Visiting a doctor	31
2	1.3.	Medication	31
2	1.4.	Medical treatment	31
2	1.5.	Mental Health:	32
	21.5.	Mental health telephone and online contacts	32
22.	Fee	es	33
2	2.1.	Tuition	33
2	2.2.	Non-tuition fees	33
23.	Cha	ange of school, year level, course or course duration (variation of enrolment)	33
24.	Tra	nsfer to a non-government school or another institution	34
25.	Co	mplaints	34
26.	Арі	peals	34

26.1.		Internal appeal	34	
26.2.		External appeal	35	
27.	Tra	avel and activities	35	
27	<b>'</b> .1.	Swimming	35	
27	7.2.	Surf and Beach safety	35	
	27.2.	1. Surf Life Saving Australia's 10 Surf S	Safety Hints36	
	27.2.	2. Useful links	36	
27	<b>7</b> .3.	Sun safe	36	
28.	Re	fund policy	36	
29.	Sc	hool policy and procedures	37	
29	9.1.	Anti-bullying policy	Error! Bookmark not defined.	
29	).2.	Anti-litter policy	Error! Bookmark not defined	
29	9.3.	Bring your own device	37	
29	).4.	School network and internet policy	37	
29	9.5.	Use of mobile phones	3	
29	9.6.	Make up and jewellery policy	37	
29	).7.	Uniform requirements	37	
30.	Ва	nking	38	
31.	Tra	ansport	38	
31	.1.	Transport to school	38	
32.	Dri	ving	39	
33.	Но	use Structure	39	
33	3.1.	House Groups	39	
33	3.2.	Purpose of the House Structure	39	
34.	Sc	hool Leadership Opportunities	40	
35.	Au	stralian families	40	
35	5.1.	Australian teenagers	40	
35	5.2.	Mealtimes	40	
36.	So	cialising with friends	41	
37. Communication		mmunication	41	
38. Digital Safety and Cyberbullying			42	
39.	9. Road safety			
40.	[Insert other items as needed] Error! Bookmark not defined			

### 1. Principal welcome

# Principal's Welcome

### Mr Shane Kiss

Welcome to Kedron State High School



Welcome to our warm and collaborative school community. At Kedron SHS we believe in optimising wellbeing and learning, whilst driving the constant pursuit of academic excellence. We do this by providing a safe, supportive, inclusive and enriching learning environment, where all students are constantly surrounded by possibility and opportunity.

Our school culture is driven by our motto "To Strive is to Shine" which compels all students and staff to do their best in all school endeavours. We inspire and encourage students to Strive to meet challenges and follow their passions with the same levels of determination, resilience and effort each and every day. With this learning, students are also taught to Shine with dignity and humility through their actions and demonstrate the honourable qualities of being honest, trustworthy, fair, compassionate and decent human beings.

Collectively, our aim is for all students to become the best versions of themselves in both their learning and their own personal development, and, in doing so, play their part to embody our 'Kedron Way'. The Kedron Way is that 'special' feeling that grabs you when you enter our school gates. It is at the heart of how all members of the school community strive to work together in a harmonious, calm, caring and productive manner each and every day, with the aim of individually, and collectively making our school better. Our past students, parents and staff talk with passion about their school and the opportunities and support we provided. This passion stems from the fact that our ongoing commitment to our four core values of Traditional, Academic, Disciplined and Diverse enriches our students' lives each day.

These four core values underpin both the current exceptional learning environment that students enjoy, but also the future direction of the school. I believe fundamentally that, whilst innovating for the future, we must respect the diversity and traditions of the school and ensure we are continually embedding self-discipline and academic improvement as our key drivers. Through these actions we create a sense of belonging for our students to enable them to develop, flourish and achieve in their individual talents and preparing them for a successful future.

It is my privilege to be Principal of this wonderful school. I am fortunate to be able to lead a highly committed and talented team of teachers and support personnel who work collaboratively to inspire our students to be the next life-long learners and leaders shaping the future of our nation and the world. Our consistently high expectations, combined with personalised attention, has led to outstanding success over many decades at Kedron.

We are proud to be able to share our school with you. The Kedron family looks forward to welcoming you to be a part of something very special.

Kind Regards

Mr Shane Kiss - Principal

### 2. School details

Street address: 34 Park Rd Wooloowin

Office hours: Monday – Friday 8:00 am – 3:00 during school terms

Telephone: 07 3630 3333

Absence line: 07 3630 3333

Administration email: <a href="mailto:admin@kedronshs.eq.edu.au">admin@kedronshs.eq.edu.au</a>

Website: <u>www.kedronshs.eq.edu.au</u>

Facebook (if applicable) <a href="http://www.facebook.com/kedronshs">http://www.facebook.com/kedronshs</a>

### 3. Administration

Administration	Name	Telephone/contact
Principal	Shane Kiss	3630 3333
Deputy Principals	Senior School DP	3630 3333
<ul> <li>Year 11-12</li> </ul>	– Tamsin Buckley	
• Year 9 – 10	Middle School DP	
• Year 7-8	– Sarah Carlin	
	Junior School DP	
	– Leanne Miller	
Business Service Manager	Angela Spina	3630 3333
Student Resource Scheme	ISC	3630 3336
Student attendance		07 3630 3333
Heads of Department	Arts – Mr Gornall (Acting)	
• Arts	HPE – Mr Denning	
<ul> <li>English</li> </ul>	IT – Mr Harris	
HPE Sport	Maths – Ms Puckerridge	
<ul> <li>Humanities</li> </ul>	Science – Dr Nichols	
<ul> <li>Information</li> </ul>	English – Ms Camiller	
Technology	Humanities – Ms Ganis	
<ul> <li>Mathematics</li> </ul>		
Science		

Teaching and     Learning	Teaching and Learning – DP Ms Wilson	
<ul><li>Vocational Education</li></ul>	VET – Mr Nelson SSU – Ms Claridge	
Special Education		
Year Level Coordinators	Yr 9 – Ms Chapman	
	Yr 10 Ms Worsley	
	Yr 11 Mr Perkins	
	Yr 12 Mr Smith	
Student Wellbeing and Support	GO – Ms Smith and Ms Cunningham	Students can make an apt via Sector offices or online student intranet.
<ul> <li>HOD Student Wellbeing</li> </ul>	Psychologist – Shakayla Gallo Youth Nurse – Ms Bowley	Staff can also refer through
<ul> <li>School Based Nurse</li> </ul>	Chaplain – Jiji	intranet.
Youth Support     Coordinator	Social Worker – Jess Liu	
<ul> <li>Chaplain</li> </ul>		
Guidance Officer		

### 4. School values

### Mission and Values



### **Motto:**

Niti est Nitere - To strive is to shine

### **Our Vision:**

Our vision is to create a culture where all students and staff strive to shine through:

- > learning with and from each other;
- > actively contributing to the whole school community and building life-long connections;
- > valuing, respecting and listening to each other;
- > being curious, creative and innovative.

### **Our Purpose:**

At Kedron, our learning community is committed to inspiring all students to strive to shine so that they:

- > nurture their individual talents:
- > reach their full potential;
- > contribute positively to society and thrive as well-informed global citizens.

### Our Guiding Principles:

At Kedron, we:

- > respect our traditions whilst driving innovation;
- > are disciplined in our approach to improving ourselves and our commitment to learning;
- > support and challenge each individual student to reach their personal and academic best;
- > embrace and celebrate our diverse community where all members are valued and belong.

### 5. International team

The International team are here to guide you with your studies and support you during your time at Kedron State High School.



SHANE KISS

Principal



YUKI ASANO

Head of International and Languages



Guidance Officer



KYLIE SHORT

International Student Program
& Homestay Coordinator



International Teacher Aide

Name	Role	Contact
Shane Kiss	Principal	principal@kedronshs.eq.edu.au
Yuki Asano	International Student Programs – Line Manager	isp@kedronshs.eq.edu.au
Kylie Short	International Student Coordinator	isp@kedronshs.eq.edu.au
Kylie Short	Homestay Coordinator	Homestay@kedronshs.eq.edu.au
Elizabeth Smith	Guidance Officer	
HOD English	English as a Second Language or Dialect (EAL/D) Coordinator	Ms Camiller

The international office is located at Q Block, there is a student hub in Q6 for international students. We have fridges and microwaves for student use.

### 6. Emergency contacts

### 6.1. During school hours

An emergency is a situation that may affect your health, safety or welfare. In the event of an emergency during school hours please contact any of the people below immediately.

Name	Role	Contact
Kylie Short	ISC / HC	3630 3336
	Main Office	3630 3333

#### 6.2. After school hours and on the weekends



Your personal safety is our number one priority.

#### What is 1800 QSTUDY?

1800 QSTUDY (1800 778 839) is a service that ensures you have consistent 24/7 support, including urgent after-hours service and a process for managing incidents.

To call the service from overseas, you must dial +61 1800 778 839.

This hotline helps to keep you safe and supported.

#### When can I call 1800 QSTUDY?

The hotline is available to you to use outside of school hours.

This means you can call 1800 QSTUDY (1800 778 839) **before 8.30am** and **after 3.30pm** on school days, and 24 hours during weekends, public holidays and school vacations.

#### How do I find out more about 1800 QSTUDY?

For more information read the <u>1800 QSTUDY brochure for international students</u> (PDF,2.1MB).

Find out more about the service by emailing <u>EQInternational@qed.qld.gov.au</u> or phoning 1800 316 540.

#### Who can use 1800 QSTUDY?

International students in all International School Program (ISP) schools can use the 1800 QSTUDY support service. Members of your family, your legal guardian, agent, homestay provider or other persons may also call the service regarding issues that concern you if they are listed as one of your authorised contacts.

Your school will answer any questions you have about the student support hotline. If you are a new student, this will be part of your school orientation.

Different arrangements are in place for study tour students. Your chaperone will explain the support process that is available for you. For further information please phone us on +61 7 3513 5708 or email <u>StudyTours.EQI@qed.qld.gov.au</u>.

### 6.3. Critical or life-threatening situations - dial Triple Zero (000)

A critical or life-threatening situation includes:

- immediate danger
- physical or sexual assault
- serious injury or illness
- student threatened with violence
- there has been a death.

You can download the <u>Emergency+</u> application (app) from the Apple, Google and Microsoft app stores. The <u>Emergency+</u> app helps provide critical location to emergency services.

### 7. School emergency and lock down procedures

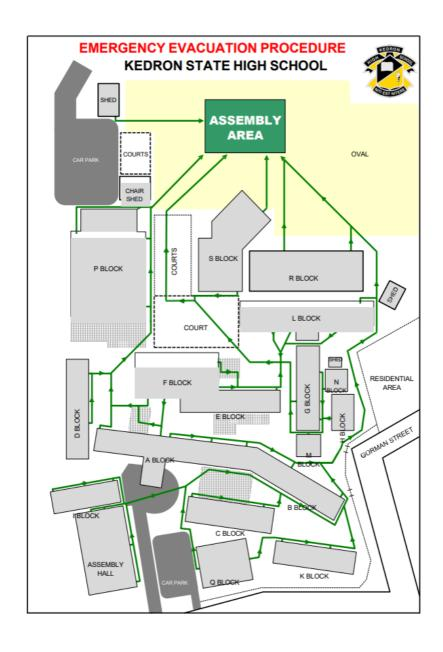
If an evacuation bell is heard, short bell ringing repeatedly, the student are to evacuate to the oval. The teachers will direct the students to leave their belongings and follow the map to the evacuation point where a roll will be taken. If the evacuation bell is heard whilst on break students will need to evacuate to oval and follow the teachers on play ground duty.

A lock down bell is a long continuous bell with no break, if this occurs student will be instructed to sit on the floor under the desks out of sight as best as possible. Teachers will lock classrooms until it is deemed safe to return to normal class activity. If the lock down bell is heard at break times student are to enter the nearest classroom to seek shelter.

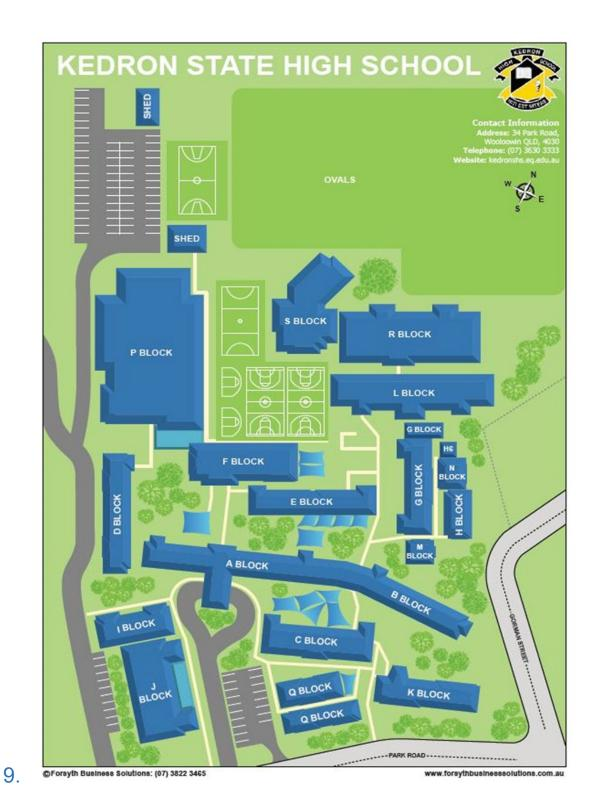


## **EVACUATION BELL SEQUENCE**

- . SERIES OF SHORT RINGS
- PROCEED TO EVACUATION POINT



### 8. School map and facilities



10. Orientation

The Kedron State High School international student Orientation has been designed to:

- support your wellbeing
- help you adjust to study life in Australia
- support your academic success.

### 10.1. Your Passport to Queensland App

Before you arrived in Queensland you would have been provided with a pin code to download Your Passport to Queensland app.

The Passport to Queensland is a mobile app exclusively developed for you as an overseas student studying an EQI high school program. This unique app contains lots of fun games, videos, activities and information designed to help you settle into your new life and school in Queensland, so you can focus on enjoying your study experience. It also includes modules showing you how to stay safe at the beach, in the bush and in the city.

You can learn more about the app on at the <u>Your Passport to Queensland Download Instructions</u>. Alternatively, you can email any questions about the app by emailing <u>yourpassport@qed.qld.gov.au</u>.



### 10.2. Daily timetable

Monday	Tuesday	Wednesday	Thursday	Friday
Form	Form	Form	Form	Form
8.45 - 8.55	8.45 - 8.55	8.45 - 8.55	8.45 - 8.55	8.45 - 8.55
10mins	10mins	10mins	10mins	10mins
Period 1				
8.55 - 10.05	8.55 - 10.05	8.55 - 10.05	8.55 - 10.05	8.55 - 10.05
70mins	70mins	70mins	70mins	70mins
Period 2				
10.05 - 11.15	10.05 - 11.15	10.05 - 11.15	10.05 - 11.15	10.05 - 11.15
70mins	70mins	70mins	70mins	70mins
Recess	Recess	Recess	Recess	Recess
11.15 - 12.00	11.15 - 11.45	11.15 - 11.45	11.15 - 12.00	11.15 - 12.00
45mins	30mins	30mins	45mins	45mins
Period 3				
12.00 - 1.10	11.45 - 12.55	11.45 - 12.55	12.00- 1.10	12.00 - 1.10
70mins	70mins	70mins	70mins	70mins
Recess	Recess	Recess	Recess	Recess
1.10 - 1.40	12.55 - 1.40	12.55 - 1.40	1.10 - 1.40	1.10 - 1.40
30mins	45mins	45mins	30mins	30mins
Period 4				
1.40-2.50	1.40 - 2.50	1.40 - 2.50	1.40-2.50	1.40-2.50
70mins	70mins	70mins	70mins	70mins
	Yrs 8/9	Yrs 10/11/12		Yr 7
	Junior Sport	Senior Sport		Sport

### 10.3. Orientation timetable

### Orientation Timetable Day 1

Time	Venue	Orientation topic
8.40am- 8:50	Q Blook ISP Office	Welcome & Introductions:
9.00am	Q Block	<ul> <li>Attend uniform shop if necessary</li> </ul>
9.30am		Collect – Students Forms  Visa, Passport, Enrolment, Subject Selection, Code of Behaviour, Homestay Code of Conduct  Hand out – ISP Student Handbook (USB)  ISP Student handbook/PowerPoint presentation
10.10am		School Tour
11.15am		Morning tea – meet other ISP students  Buddy meets to take to next class Period 3 & 4

3:00pr	n Home Time	Meet at Q Block and discuss with ISC how P 3 & P4
		Review Buddy placement if need be.

### **Orientation Timetable Day 2**

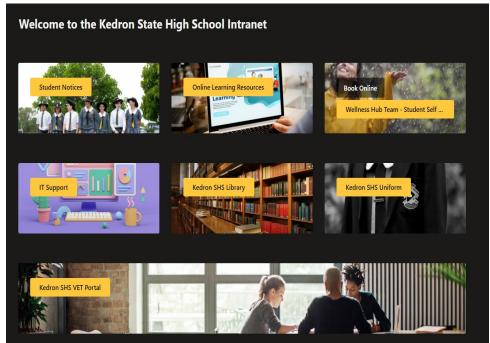
Time	Venue	Orientation topic
8.45am	Q Block	Go to Form class with buddy or ISC
11.15	First Break	Visa conditions
	Q Block	<ul> <li>Attendance</li> <li>Course progress</li> <li>Behaviour</li> </ul> Orientation topic
		<ul> <li>Staying in a Homestay PowerPoint</li> <li>Communication</li> <li>Homestay adjustments</li> <li>Local map, transport and activities</li> <li>Getting around</li> <li>Money and banking</li> <li>Health and safety PowerPoint</li> <li>Personal safety plan</li> <li>Medication</li> <li>Details of doctors and prescription</li> <li>Emergency services/hospital/medical</li> <li>Banking</li> <li>EQI travel policy and travel forms</li> <li>Transfers</li> <li>EQI holiday programs</li> <li>School excursions</li> <li>Personal safety</li> <li>Legal services</li> <li>Shopping</li> </ul>
		Deferral, suspension and cancellation of enrolment
	Period 3 & 4	Complaints and appeals Follow timetable
Day 3	Before school Q Block	Review timetable and subject with ISC Make any changes necessary
Ongoing	Q Block	First Friday of each Month – all ISP student meet for an ISP meeting to discuss policy, procedures, visa conditions, school events, celebrate birthdays

### 10.4. Orientation handouts

- International Student Handbook
- Diaries/Student planner

- Email and phone list
- Overseas Student Health Cover
- Emergency contact details (1800 QSTUDY cards)
- Recreational sport selection

### 10.5. Site map – student intranet <u>Intranet</u>



# 10.6. Assembly

Assembly is where the students at Kedron State High School come together to receive important announcements, updates and information from the school Principal, school staff and students. Assembly is held on various days from 8.45am – approx. 9.00am in the ISC – Indoor Sports Centre. We have a Whole school assembly and then dedicated assemblies for the sectors Junior, Middle, Senior school on different days, each term it changes.

TERM	DAY	ASSEMBLY TYPE
	Monday	Junior School
0	Tuesday	Middle School
One	Wednesday	Whole School
	Thursday	Senior School
	Monday	Junior School
	Tuesday	Middle School
Two	Wednesday	Senior School
	Thursday	Whole School
Three	Monday	Whole School
Three	Tuesday	Junior School

	Wednesday	Senior School
	Thursday	Middle School
Four	Monday	Junior School
	Tuesday	Whole School
	Wednesday	Senior School
	Thursday	Middle School

### 10.7. Overseas student Meeting

International students meet each week in the international room at 11.15 - 12 (at first break) on Friday – first of the month. The purpose of the short meeting is check in with how your studies, homestay and school life are going. At the meeting you can ask questions and share your thoughts and ideas. Your International Student Coordinator/Homestay coordinator will also provide updates on issues relevant to your studies, school events and upcoming items of interest.

### 11. What to do when

#### 11.1. Late for school or class

Go directly to Sector Office for a late pass. Year 7-8 Junior Office, Year 9-10 Middle school office. Year 11-12 Senior school office. If this are unattended go to Main office student counter.

### 11.2. Leaving school during the day

Advise ISP, go to sector office with note from guardian, they will process a leave pass for you to collect before leaving school.

### 11.3. Feeling sick or unwell

Advise ISP or classroom teacher, then go to Main office student counter, they will call your guardian to advise you are not well. You will either make your own way home or be picked up from school by guardian.

### 11.4. Wanting to change subjects

Go and discuss with ISC firstly, then they will advise if possible or not. Subject teacher and Head of Departments need to approve. The changes are handed by sector Deputy Principals, parents must also give permission. For senior students Mr Claridge will also be included to check QCE will not be affected.

### 11.5. Changing address or contact details

Each student meeting students are asked if any details have changed. If you are aware before this come and see ISC immediately.

### 11.6. Wanting to see a Guidance Officer

Go to ISC, or sector office to make an appointment, School staff can also refer students.

### 11.7. Lost property

Check with Main office student counter and Year level coordinators.

### 11.8. Toilet access during class time

Ask your class teacher who will direct you to the sector office to get a toilet pass.

### 12. Accommodation and welfare

### 12.1. Care arrangements

While studying you must live with:

- a parent, legal custodian or Department of Home Affairs (DHA) approved guardian; or
- an approved homestay provider, if you are enrolled in high school, even if you turn 18 before completing your course.

You must not change these arrangements unless we give you written approval.

#### You must report any serious or urgent threat to your welfare to us immediately.

If you live with a DHA approved guardian, we will communicate with that guardian on all matters to do with your enrolment and schooling (including welfare matters) as if the guardian is your parent. You can read more about EQI's Welfare and accommodation in the following documents:

- Standard terms and conditions
- Accommodation and welfare

### 12.2. Living with a homestay family

Your homestay family plays an important part in your time in Australia. They have been carefully selected and will be eager to welcome you into their home. It may take some time for both yourself and your homestay family to settle in, so please take the time to develop this relationship as it will play a very important part in your happiness and success.

It is important to establish clear expectations from the beginning. If you are unsure about how things are done or what to do, make sure you ask. Your homestay family is there to give you the opportunity to learn about Australian culture and assist you in any way that they can.

Following are some suggestions on what to ask your homestay family.

- What would you like me to call you?
- What do you expect me to do daily?
- Where do I put my clothes that need washing?
- Can I use the washing machine or iron at any time?
- Can I help myself to food and drink at any time?
- Can I move my bedroom furniture around if I wish?
- Is there a special getting up time on weekends?
- Is there a bedtime?
- Can I invite friends around?
- What are the rules for using the telephone?
- What are the rules for using the internet?
- What time am I expected home on the weekends?
- Can I use household appliances when I wish?
- When and how loud can I play music?
- Are there any general rules or expectations in the household that I should know?

The way of life in Australia may be different from how you live in your country. Expectations and the degree of independence may differ and your homestay family will try to understand these differences. You also need to try and understand the differences so that you all have a good homestay experience. If you feel you are being asked to do too much or that rules are unreasonable in your homestay, talk to the International Student Coordinator/Homestay coordinator, who will discuss your concerns with the family.

When living in a homestay you must:

- respect members of the family, their property and the home environment;
- participate actively as a member of the household;
- take responsibility for your own behaviour;
- comply with the household rules;
- comply with the homestay provider's decisions about your actions and welfare, including outings and curfews;

- have a mobile telephone and carry it on your person when traveling; and
- keep the homestay provider informed of your whereabouts, and remain contactable by them, at all times.

If you fail to meet these standards, we may consider your conduct to be unsatisfactory behaviour and may cancel or suspend your enrolment, or we may withdraw approval of your welfare arrangements. This may affect your student visa.

If you want to live with a different homestay provider, you should talk to the Homestay Coordinator and the school Guidance Officer. We will not approve new homestay arrangements within the first four weeks of your stay unless there are exceptional circumstances.

If we are required to move you to a different homestay, we will generally give you at least two weeks' written notice. In exceptional circumstances (for example, if we are concerned about your safety), we may move you immediately.

If your homestay provider is temporarily unable to provide homestay for you, we will arrange for you to be temporarily placed with another homestay provider.

#### 12.3. Curfews

You are required to comply with curfew times set by the school while living in your homestay.

Unless a personal curfew is put in place due to specific circumstances – below are the guidelines.

	Sunday-Thursday:	Friday/Saturday night (and school holidays):
Junior High School (Years 7 to 10)	no later than 6:00pm, unless for a school-approved extra- curricular activity	no later than 9:30pm, unless for a school-approved extracurricular activity
Senior High School (Years 11 & 12)	no later than 7:00pm, unless for a school-approved extra- curricular activity	no later than 10:30pm, unless for a school-approved extra- curricular activity

If you or your homestay family require approval for adjustments or additional information on implementing these curfews, please contact International Student Coordinator 3630 3336.

### 13. Culture shock

Culture shock refers to the emotional and psychological reactions to an unfamiliar culture and environment.

For international students, culture shock is often uncomfortable and disorienting. Although culture shock can be positive in some ways, it's important for students to understand what culture shock is, what causes it, and how to manage its effects.

Some of the signs of culture shock may include:

- feeling isolated
- increasing frustration with your host country, the school and host family

- irregular sleep patterns
- spending a lot of time alone in your room
- you are easily upset and can't concentrate at school.

#### 13.1. Culture shock

Culture shock can be described as consisting of at least one of four distinct periods: <u>Honeymoon period</u>, <u>Frustration/Distress period</u>, <u>Adjusting period</u>, and <u>Acceptance/Autonomy period</u>.

### 13.1.1. Honeymoon period

The first stage of culture shock is usually positive. During the honeymoon period the differences between the old and new culture are seen in a romantic light. For example, in moving to Australia to study, you might love the new food, the pace of life, and the locals' habits. During the first few weeks most students are fascinated by the new culture.

#### 13.1.2. Frustration/Distress period

After some time (usually around three months, depending on the individual), differences between the old and new culture become apparent and you may feel uneasy. Excitement may eventually give way to unpleasant feelings of frustration as a person continues to experience unfavorable events that may feel strange. Language barriers, traffic safety and food differences may heighten the sense of disconnection from the surroundings.

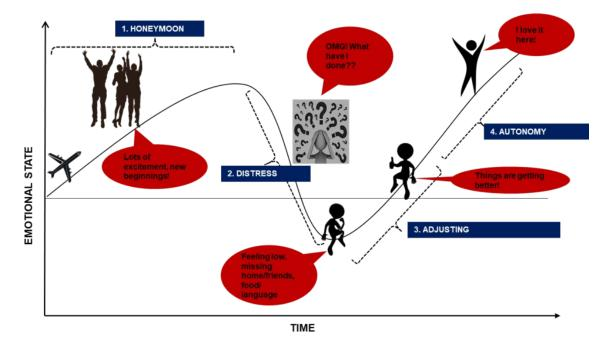
During this period students adjusting to a new culture may feel lonely and homesick because they are not yet used to the new environment and new people they are meeting.

#### 13.1.3. Adjusting period

After some time (usually 6 to 12 months), a person grows accustomed to the new culture and develops routines. During this period a person knows what to expect in most situations and the host country no longer feels very new. You will also develop problem-solving skills for dealing with the culture and begin to accept the culture's ways with a positive attitude. The culture begins to make sense, and negative reactions and responses to the culture are reduced.

#### 13.1.4. Acceptance/Autonomy period

Individuals in the acceptance period are able to participate fully and comfortably in the host culture. Mastery does not mean total conversion; you may keep many traits from your earlier culture, such as accents and languages.



If you think you are feeling culture shock, here are some things that you can do:

- be patient with yourself as culture shock is a normal reaction to a changed environment
- talk about how you are feeling with your host family, friends or a member of the international team
- keep in contact with your loved ones back home
- socialise and make new friends.

### 13.2. Expressing emotions

Australians tend to express their emotions openly and are not usually embarrassed about showing others that they are happy, sad, etc.

Many Australians find it quite acceptable to openly disagree with another person's opinion, as long as this is done in a non-aggressive and reasonable manner. In most cases, it is also considered acceptable to discuss personal problems with other people, especially friends, family and trained professionals (i.e. guidance officers in schools).

It is normal to feel nervous when you first meet your homestay family. You will begin to feel happier when you get to know the family better. Talking to your homestay family about any worries or questions you have when you first arrive will help you adjust to living in a new country.

#### 13.3. Manners

Manners are very important in Australian culture, and parents encourage their children to say "please" and "thank you" when they ask for something. They also encourage them to apologise (say "I am sorry") when they have done something wrong, or have upset someone. When asking for something, please remember to say, "Can I *please* have ..." and say "thank you" when you receive it.

It is important to remember the following:

Culture shock is a perfectly normal part of the study abroad experience.

- It is important to remember that it will pass.
- Use the experience as an important learning opportunity, helping you to become versatile and adaptable to change. It will equip you with valuable life skills that are some of the greatest benefits of studying abroad.
- Step outside of your comfort zone, make new friends, and take full advantage of the once-in-a-lifetime experiences while you can.
- Once your study abroad experience is over, your family and friends will be ready and waiting to hear all about your adventures.

The international team are here to support you so that you meet your academic goals and have a wonderful study and homestay experience while at Kedron State High School.

### 14. Contact details

You must let your school know your residential address in Australia within seven days of arriving in Australia. You must also tell the school of any changes of residential address within seven days. Failure to do this may affect your student visa.

We also need your current telephone number and email contact details, as well as the contact details of your parent/s/legal custodians and emergency contact person/s. Any changes need to be given to us within seven days.

### 15. ISP Standard Terms and Conditions

Before you arrived in Australia you were provided with a copy of the <u>ISP standard terms and conditions</u>. The standard terms and conditions outline EQI policies that relate your responsibilities and rights and EQI's responsibilities and actions required to be taken during your course of study in Queensland.

If you have not read the standard terms and conditions please do so. The standard terms and conditions are available in the following languages:

- Simplified Chinese
- German
- Italian
- Japanese
- Vietnamese

### 16. Visa Conditions

#### 16.1. Attendance

Kedron State High School's attendance policy <u>school attendance policy</u> aims to ensure students are actively engaged in school and attend every day to ensure optimal individual outcomes and student engagement. We have high expectations of student attendance. Once you have enrolled at Kedron State High School it is your responsibility to ensure that you are at school every day and that you arrive on time, ready to start class at 8.45 am form class.

You are expected to maintain 100% attendance unless you are sick. You should always tell the school if you cannot attend for all or part of the day.

In the event that you are going to be absent from school, ask your homestay parent to notify the school on the day of the absence via the absence line 3630 3333 stating your name and class, the name of the person reporting the absence, the reason for the absence and the expected return date.

The school will record your attendance or absence every day. All absences are recorded on your school report. Electronic rolls will be marked every period. An SMS message will be sent to your homestay parents/carers of an unexplained full day absence.

Satisfactory attendance is a <u>student visa condition</u> for overseas students enrolled in an EQI course, studying on a subclass 500 (schools) visa for the duration of your study. Commonwealth law requires EQI to be proactive in notifying and counselling students who are at risk of failing to meet these attendance requirements. EQI is required by law to report international students who have breached attendance requirements.

#### Important information about attendance

•	Start and finish times	8.45am - 2.50pm

Late arrival process
 Go directly to your relevant sector office

School absence telephone number 3630 3333

 Serious, injury or incident process 3630 3333 go to main office if at school or contact 1800qstudy or the ISC or Triple 000

#### 16.1.1. At risk of failing to meet attendance requirements

You are considered to be at risk of failing to meet attendance requirements if:

- you are absent for three consecutive days or more and a temporary suspension of study has not been approved by us prior;
- your attendance falls to 95% 90% of your course contact hours in a study period (semester) or
- we have other concerns about your attendance record.

Your International Student Coordinator will require you to meet with them about your attendance record and provide evidence explaining your absences (such as medical certificates), if requested.

If your attendance falls to 90% - 85% of your course contact hours in any semester, we will give you and your parents/legal custodians and your DHA approved guardian an *Attendance risk notification letter*.

#### 16.1.2. Unsatisfactory attendance

If you do not attend at least 80% of your course contact hours, EQI will notify you in writing of their intention to report you to authorities for not maintaining satisfactory attendance. EQI may exercise discretion not to report you if:

 you provide evidence of compassionate or compelling circumstances explaining your absences;

- EQI are satisfied that, in all the circumstances, it is reasonable not to report you;
- your attendance record remains above 70% and there are compassionate or compelling circumstances (if your attendance falls below 70%, EQI is required to report you to authorities and your student visa may be impacted).

If you receive a notice of EQI's intention to report you to authorities, you have the rights set out under the *Appeals Policy* section of the <u>ISP standard terms and conditions</u>.

You can read in more detail about your attendance requirements at:

- ISP standard terms and conditions
- Attendance subclass 500 (schools) visa procedure
- Kedron State High School Attendance Policy

### 16.2. Course progress

You must maintain satisfactory course progress for each study period as required by us and outlined in the <u>Entry and course requirement standards</u>. Maintaining satisfactory course progress is a condition of your student visa. If your course progress is not satisfactory, EQI will report you to authorities and your student visa may be impacted.

At Kedron State High School we provide written reports to you and your parents or legal custodians every semester as per the P-12 curriculum assessment and reporting framework available on the Queensland Department of Education website.

You must complete your course within the time set out in the Confirmation of Enrolment that EQI sent you.

EQI may extend the time to complete your course only if:

- there are compassionate or compelling circumstances;
- your course load is reduced because you are having difficulty making satisfactory course progress; or
- a deferral or suspension of study is approved (see the Deferral, Suspension and Cancellation Policy section of the ISP standard terms and conditions.

Where there is an adjustment to course length you must contact the Department of Home Affairs to seek advice about any potential impacts on your visa, including the need to obtain a new visa.

#### 16.2.1. Unsatisfactory course progress

Kedron State High School will monitor your workload and your results to ensure you complete the course on time and to assist you if you are having difficulties. The school will implement suitable intervention strategies to identify if you are at risk of not meeting course progress requirements and to notify and assist you in sufficient time for you to achieve satisfactory course progress.

#### 16.2.2. Formal intervention

If you are not making satisfactory course progress, the school Principal will give you and your parents or legal custodians a *Course progress at risk notification letter*. You will be required to meet with the Principal to develop a plan to improve your performance.

If your next study period report indicates continuing unsatisfactory course progress, EQI will notify you in writing of our intention to report you to authorities for breaching the requirement of your visa to achieve satisfactory course progress.

At any point during your enrolment, where your course progress is impacted to the point that your academic outcome or pathway is no longer available, EQI will notify you. If you receive a notice of EQI's intention to report you to authorities, you have the rights set out under the **Appeals Policy** section of <u>ISP standard terms and conditions</u>.

You can read in more detail about your attendance requirements at:

- ISP standard terms and conditions
- Course progress subclass 500 (schools) visa procedure
- Kedron State High School Academic policy

#### 16.3. Behaviour

Kedron State High School is committed to providing a safe, respectful and disciplined learning environment for students and staff, where students have opportunities to engage in quality learning experiences and acquire support of their lifelong wellbeing.

The Kedron State High School Responsible Behaviour Plan <u>Behaviour Policy</u> is available on the school website. The Responsible Behaviour Plan for Students is designed to facilitate high standards of behaviour so that the learning and teaching in our school can be effective and students can participate positively within our school community.

ISP standard terms and conditions state that at school you must:

- participate actively at school;
- take responsibility for your own behaviour and learning;
- respect other members of the school community and the school environment and property;
- cooperate with staff and others in authority; and
- comply with your Kedron State High School's rules student code of conduct and school policy and procedures

#### At all times you must

- comply with Australian laws and with the conditions of your student visa;
- not drink alcohol, smoke, misuse prescription medication or use illegal drugs;
- not do anything that endangers your safety or the safety of other people; and
- not do anything that may bring your school or the International Student Program into disrepute.

If your behaviour is unsatisfactory, EQI may cancel your enrolment. This may affect your student visa.

### 17. English as a Second Language or Dialect (EAL/D)

To support your success at Kedron State High School you need to have good English language skills. If it is identified that you need additional support to build these skills, Kedron State High School will:

ISP teacher aide will offer support in class and in break times, we also have a tutorial program for student help. Extra time and paper dictionaries are available to students up until semester 1 year 10 at the discretion of the Head of department and class room teacher. Additional study support programs

We also offer EALD English in senior this is a general subject and satisfies the English requirement for most Universities.

Our school has the following study programs to support you in your studies:

Subject support – click on the link for latest tutorial timetable

We also have a specific teacher aide for international students, they can attend class and provide extra support during breaks and after school

Activity	Time and Location
Homework Club	Mon – Thursday – after school
	Library
EAL English help	Monday – 2 <sup>nd</sup> break
	K1
	Or Monday & Thursday 2 <sup>nd</sup> break English Ms Hearn B1

### 18. Academic policy

Senior school click on the link to the 2025 guide to senior schooling.

Tutorial timetable

2025 Tutorial timetable

### 19. Legal services

There are a variety of legal services in the community around our school. If you need to access legal services, please see the International Student Coordinator.

Legal Aid Queensland can help with free advice about most personal legal problems including civil law problems such as consumer issues. You can contact Legal Aid Queensland at <a href="https://www.legalaid.gld.gov.au">www.legalaid.gld.gov.au</a> or call 1300 651 188 Monday to Friday 8:30am to 5:00pm.

For legal advice you can also contact a private solicitor or a Community Legal Centre.

If you are unsure about your immigration rights and responsibilities, you can contact the Refugee and Immigration Legal Service (RAILS) for advice and assistance relating to immigration matters.

### 20. Emergency and health services

If you have a medical emergency or need assistance with a medical matter you can call **1800 QSTUDY** (1800 778 839). You can also call your Overseas Student Health Cover (OSHC) provider.

### 20.1. Overseas student Health Cover (OSHC)

OSHC is insurance to assist overseas students meet the costs of (public) medical and hospital care that they may need while in Australia. OSHC will also pay limited benefits for pharmaceuticals and ambulance services are covered. Some countries <a href="reciprocal">reciprocal</a> heath care arrangements or are <a href="OSHC exempt">OSHC exempt</a> which may mean OSHC may not be not required.

Details and costs of policies, including what an OSHC policy will and won't cover, and any waiting periods that may apply to certain treatment types, can be obtained by contacting each insurer directly.

OSHC is considered adequate health insurance, however, if you find your OSHC policy does not cover you for everything you want, you can take out additional private health/travel insurance.

Your OSHC provider can help you with a range of medical advice. You **should** check with your OSHC provider website as the services and support provided can vary from provider to provider.

Common advice and support OSHC providers may provide include:

- medical assistance
- referral to a doctor for medical treatment
- getting access to an interpreting service
- counselling services
- referral to a legal service
- family and friends messaging services in the event of an emergency
- personal safety

There are currently six OSHC providers in Australia, including:

OSHC Provider	Website
ahm OSHC (offered through Medibank Private)	https://www.ahmoshc.com.au/
Allianz Care Australia	https://www.allianzcare.com.au/en/visas/student-visa- oshc.html
Bupa Australia	https://www.bupa.com.au/health-insurance/oshc

OSHC Provider	Website
CBHS International Health	https://www.cbhsinternationalhealth.com.au/overseas- students-oshc
Medibank Private	https://www.medibank.com.au/overseas-health-insurance/oshc/
nib	https://www.nib.com.au/overseas-students/

### 21. Medical matters

#### 21.1. Health information

To help us support you, we need you to tell us everything we might need to know about your physical and mental health, including your medical history, conditions and allergies, and all medications you use so we can organise anything you might need. If you are living with a homestay provider, will may need to approve and monitor your support and general welfare arrangements as required by your student visa. This applies before you arrive in Australia and during your stay.

### 21.2. Visiting a doctor

If you need to visit a doctor, ask your homestay family to help you make the arrangements.

#### 21.3. Medication

If you need to take medication while at school, the medication needs to have a pharmacy label and be handed in to administration. Your parents/guardian will need to complete a consent to administer medical form. You will need to come to the office at the time the medication is required.

#### 21.4. Medical treatment

If you need medical or other health care (other than routine care for minor illness or injury), we will use our best endeavours to contact your parents, legal custodians and homestay provider as soon as reasonably possible.

We may, as we think appropriate and in your best interests:

- provide or administer over-the-counter or prescribed medications; and
- administer first aid.

If we think you need treatment from a health care professional, we may authorise any medical and other professional treatment that we believe to be in your best interests. This includes hospital transfers, emergency procedures, and administering drugs and medications. To do this, we may sign consents to medical and other health procedures on your behalf.

You must reimburse us for all costs associated with medical or other treatment that we authorise for you.

For further information please refer to the ISP standard terms and conditions.

#### 21.5. Mental Health:

Your mental health and well-being are a priority during your time in your new school. Adjusting to a new environment can be challenging, and it is normal to feel homesick, anxious, or stressed at times.

Our school offers a range of resources to support your emotional health, including access to our school Mental Health Resource Hub and school counsellors, who are available for confidential one-on-one sessions.

You can also reach out to local mental health services, such as Lifeline (13 11 14) or Beyond Blue (1300 22 4636), which provide support for managing stress, anxiety, or other mental health concerns.

For immediate help outside school hours, you can contact the 24/7 1800QSTUDY hotline (1800 778 839). There are also several online resources available that offer self-help tools and advice for emotional well-being.

### 21.5.1. Mental health telephone and online contacts

#### beyondblue support service

All ages:

Phone: 1300 22 46 36 (24 hours a day, 7 days a week)

Online chat (open 3pm to 12am daily)

beyondblue website

#### **Kids Helpline**

Age range: 5 years old to 25 years old:

Phone: 1800 55 1800 (24 hours a day, 7 days a week)

WebChat Counselling (open 7 days, 8am to 12am AEST)

#### Lifeline

All ages:

Phone: 13 11 14 (24 hours a day, 7 days a week)

Online chat (7pm to 4am AEST, 7 days a week)

<u>Lifeline</u> provides all Australians experiencing a personal crisis with access to online, phone and face-to-face crisis support and suicide prevention services, information, facts and resources.

### 22. Fees

#### 22.1. Tuition

#### Non-tuition costs

- \* Kedron school uniform
- \* Extra fees that are not compulsory and not related to the curriculum (eg. overseas trips, school camps, extra music lessons, sport fees, vocational courses not run by the school, etc.)

### Students are expected to provide their:

- \* own laptops BYOD computers-and-technology
- \* own stationary items

Tuition fees for EQI (CRICOS Provider Code: 00608A) cover:

- all curriculum schooling and teaching costs
- curriculum-related excursions

#### 22.2. Non-tuition fees

Some non-tuition fees may also apply for items such as school uniforms and non-curriculum activities. Please check with your International Student Coordinator.

### **Overseas student Health Cover (OSHC)**

OSHC fees are determined by the OSHC provider and are subject to change. For further information on OSHC, please refer to your OSHC provider.

More information regarding fees can be found on EQI website.

# 23. Change of school, year level, course or course duration (variation of enrolment)

You may apply to change between Queensland Government schools, change year level, course type or course duration (variation of enrolment).

Additional tuition, homestay or other non-tuition fees may apply.

Before applying for a variation of enrolment, you should talk to your International Student Coordinator and school guidance officer and consider any relevant enrolment deadlines at other schools or institutions.

For more detailed information please see the following documents:

- Student management procedure
- ISP standard terms and conditions
- Variation of enrolment request form

### 24. Transfer to a non-government school or another institution

Before applying for a transfer to a non-government school or another institution registered under Australian law to provide education to overseas students, you should talk to your International Student Coordinator and school guidance officer and consider any relevant enrolment deadlines at other schools or institutions.

For more detailed information please see the following documents.

- Transfer procedure
- ISP standard terms and conditions
- ISP Transfer request form

### 25. Complaints

Before you lodge a customer complaint with the department, you are encouraged to contact your school to try to resolve your issue. If you have an issue with your course, your living arrangements or your welfare, you should discuss this with your International Student Coordinator.

If you have an issue relating to your International Student Coordinator or a decision they have made, you should discuss this with your school Principal. You can bring a support person to help you at any meeting.

Customer complaints are managed in accordance with the Department of Education's Customer complaints and grievances management policy and Customer complaints management procedure, and the ISP standard terms and conditions.

You can make a formal complaint if you are dissatisfied about the service or action of a school, the department, its staff, or education agents with which EQI has arrangements to deliver your course-related service. EQI does not charge a fee for accessing the complaints process.

You can ask for help writing your complaint (for example, from your parents, your homestay provider or a lawyer) and can bring a support person to help you at any meetings we have to discuss your complaint.

More detailed information can be found in the links provided above.

### 26. Appeals

### 26.1. Internal appeal

You can appeal a decision EQI makes (Internal Appeal):

- to report you for failing to maintain satisfactory attendance or course progress;
- to refuse you request to defer or suspend their enrolment;
- to suspend or cancel your enrolment (initiated by EQI);
- to refuse your request to transfer to another registered provider.
- to refuse your variation of enrolment request.

EQI does not charge a fee for using the appeals process.

### 26.2. External appeal

If you are still not satisfied with the decision by EQI, you can lodge a complaint (**External Appeal**) with the Queensland Ombudsman by email to <a href="mailto:ombudsman@ombudsman.qld.gov.au">ombudsman@ombudsman.qld.gov.au</a> or by post to Queensland Ombudsman, GPO Box 3314, and Brisbane Qld 4001 within 10 working days of receiving our decision.

For external appeals the Queensland Ombudsman will consider if the decisions made by the Director, EQI (or delegate) and the internal appeal review officer were made in accordance with the relevant policies and procedures and may not result in a change of the original decision. EQI will implement the decision or recommendation of the Queensland Ombudsman.

### 27. Travel and activities

#### High-risk activities for homestay students

"High-risk activities" means any activity which inherently poses an increased risk of harm, illness or injury. Examples of high-risk activities are extreme sports, water activities and recreational activities with dangerous elements.

You must not undertake high-risk activities, even if you have the permission of your parents, legal custodians or homestay provider, unless the activities are approved by EQI. This includes overnight travel away from your homestay provider's residence (with or without your homestay provider), activities where recreation provider requests parental consent or activities that require supervision other than your homestay provider.

To request permission to participate in high-risk activities, please complete the Travel and activities request form (link below) and submit it to your International Student and/or Homestay Coordinator.

In assessing your request, consideration will be given to all relevant circumstances including the nature of the activity, the arrangements for supervision, your welfare and your age and maturity. We may also consider the views of your parents, legal custodians and homestay provider but we will not necessarily grant permission even if they consent.

#### Related documents

- Non-routine travel and activities for homestay students subclass 500 (schools) visa procedure
- ISP travel and activities request form

### 27.1. Swimming

Before engaging in water sports (for example swimming and surfing) all international students are required to complete a water skills assessment. Please contact your International Student Coordinator to arrange a water skills assessment.

Please also see the <u>Non-routine travel and activities for homestay students – subclass</u> 500 (schools) visa procedure.

### 27.2. Surf and Beach safety

Queensland has some of the most beautiful beaches in the world. However, they can be dangerous for people who are not used to the ocean. Understanding the ocean is very

important – the more you know about how waves, wind and tides affect conditions in the water, the better able you are to keep yourself safe.

### 27.2.1. Surf Life Saving Australia's 10 Surf Safety Hints

- 1. Always swim or surf at places patrolled by surf lifesavers or lifeguards.
- 2. Swim between the red and yellow flags. They mark the safest area to swim.
- 3. Always swim under supervision or with a friend.
- 4. Read and obey the signs.
- 5. Don't swim directly after a meal.
- 6. Don't swim under the influence of drugs or alcohol.
- 7. If you are unsure of surf conditions, ask a lifesaver or lifeguard.
- 8. Never run and dive into the water. Even if you have checked before, conditions can change.
- 9. If you get into trouble in the water, don't panic. Raise your arm for help, float and wait for assistance.
- 10. Float with a current or undertow. Stay calm. Don't try to swim against it. Signal for help and wait for assistance.

#### 27.2.2. Useful links

- Queensland Surf Lifesaving
- https://beachsafe.org.au/ at this link you can download their Beach Safe app.

#### 27.3. Sun safe

Most of the sun's dangerous UV radiation (as much as 70%) occurs in the middle of the day, so if you are heading outside then you need to take particular care to seek shade, cover up, wear a hat and use sunscreen. Drink plenty of water in hot weather so as not to become dehydrated. Be sun safe by:

- avoid direct sun when possible
- drink plenty of water
- wear a long-sleeve shirt, wide brim hat and sunglasses
- regularly apply an SPF 30+ high protection sunscreen.

### 28. Refund policy

#### Your rights

If you do not complete your course, you may apply for a refund of some fees already paid by you (in certain circumstances). Some tuition and non-tuition fees charged by EQI are not refundable.

EQI will also pay any other refunds required by Australian law. If you demonstrate compassionate or compelling circumstances, EQI may agree to refund other unspent fees at their discretion.

Refund requests for OSHC fees must be made directly with your Overseas student Health Insurance (OSHC) provider.

The right to make complaints and seek appeals of decisions and action under various processes, does not affect your rights to take action under the *Australian Consumer Law* if the *Australian Consumer Law* applies.

More detail regarding refunds can be accessed at:

- ISP standard terms and conditions
- Refund request form

### 29. School policy and procedures

Whole school policies -click on link to whole school policies

- 29.1. <u>Bring your own device</u>
- 29.2. School network and internet policy
- 29.3. Use of mobile phones

No phones are allowed to be in use or out of bags in school time, until afternoon bell goes, if a student is seen with a phone before school on school grounds or during the day it will be confiscated.

### 29.4. Make up and jewellery policy

### 29.5. Uniform requirements

A school uniform policy reinforces in students a pride in their own appearance, instills recognition of themselves as an integral part of the school community and assists in developing a pride in representing their school. Issues of equality, health and school safety and expenses are also factors that contribute to the establishment of the School Uniform Policy at Kedron State High School (Kedron SHS)

The purpose of this policy is to ensure that equality exists amongst all students at Kedron SHS, developing a sense of pride in and identification with our school. In accordance with the Departmental Dress Code Policy V6.1, this policy clearly explains and documents standards of acceptable dress in relation to clothing worn by students, including headwear, footwear, and other aspects of personal presentation. Furthermore, the policy incorporates strategies to accommodate the individual needs and circumstances of students and strategies for managing non-complying students.

#### [Uniform costs]

The uniform shop is located in under D block.

Opening hours are: 8.15am to 9am Mon - Friday

- Students are expected to wear the full formal uniform on all days except the designated sports day: Year 7 - Friday Year 8 and 9 - Tuesday Year 10 – 12 -Wednesday.
- Sports uniform is to be worn only on specify day/s and days in which students have HPE on their timetable they must wear formal to and from school and change at school.
- A hat must be worn at all times when outside the classroom.

### 30. Banking

To open and operate a bank account the following information is offered as a guideline as practice may vary from bank to bank.

If you are experiencing difficulties, please see the International Student Coordinator .To open an Australian bank account you will need to present your passport and possibly additional information.

• The majority of banks and building societies have internet banking, telephone banking, Automatic Teller Machines (ATM's) and branch access.

Some banks are now offering an app that you download to your smartphone to do your banking.

- Once your account is opened you will receive in the mail a card and a pin code Personal Identification Number code (PIN Code). You should **NEVER** share your PIN code to anyone.
- For your parents to transfer funds into your account you will need to provide them with the local branch identification number, your account number, bank contact details and swift code. Check with your bank as to their process and requirements).
- Credit cards such as Visa, MasterCard and American Express are widely accepted across Australia.
- Check with your bank as to opening hours during the week and on weekends.
- Do not carry large sums of money at school or when out in public.

### 31. Transport

Kedron SHS is easily located near two major bus stations, Lutwyche and Kedron Brook Bus Station. Wooloowin and Eagle Junction train stations are within walking distance to the school. There are also buses that run between the train station and school. The Kedron Brook bikeways are also another option for safe walking to school.

Brisbane City Council Journey Planner

### 31.1. Transport to school

If you live close to school, you may walk to school or ride a bike (please remember you are required by law to wear a helmet whilst riding a bike). Before you ride a bike to school, first ask your homestay parent to show you the *designated bikeway* to ensure this travel is safe. If you live further away, you can catch a bus or your host parent may drive you. International students are not eligible for a bus pass, so you will have to pay the bus fare to and from school [please check if this is correct for the bus service in your school area].

[Depending on your school policy, you may want to add information regarding e-scooters, if applicable].

### 32. Driving

You must refer to the <u>ISP standard terms and conditions</u> and contact your International Student and/Homestay Coordinator for further advice and approvals required when considering:

- driving a vehicle
- becoming a passenger in a vehicle driven by a driver with a provisional (P plate) driver's license.

### 33. House Structure

33.1. The 4 houses are named after prominent men who were leading figures in the early days of Queensland: Sir George Ferguson Bowen (1821 – 1899), Sir Samuel Walter Griffith (1845 – 1920), Alfred James Peter Lutwyche (1810 – 1880) and John Clements Wickham (1798 – 1864). There are many other sporting events for students involved in team sport. - - - -

Bowen (black and white)

Griffith (red & white)

Lutwyche (light blue and dark blue)

Wickham (green and gold)

### 33.2. Purpose of the House Structure

When you commence school at Kedron you will be allocate to one of 4 Houses (teams) for sporting competitions. Although it is not compulsory to compete in these events it is a school day and you are expected to attend and are encouraged to participate and support your house. The main competitions are the: - - -

Inter-house Swimming Carnival (February)

Cross-Country Event (April)

Inter-house Athletics Carnival (July)

### 34. School Leadership Opportunities

Each year level has opportunities to be leaders, in Year 12 Prefects are appointed as well as School Captains. There is a student council, Interact and many groups that can also provide leadership opportunities.

### 35. Australian families

In Australia there is no typical family and families differ widely from each other in many ways. This is in part due to Australia being a *multicultural* society i.e. many cultures from all over the world choose to settle in Australia.

Australian families *usually* have a mother and a father, children and pets. It is also common to find *single parent* families with either the mother or father responsible for keeping the home and caring for children.

It is expected in most Australian homes that people living in the home help with household tasks. These tasks may include helping with food preparation and cleaning up, keeping their own bedroom clean, washing and ironing their own clothes.

### 35.1. Australian teenagers

Australian parents expect to be told where their teenagers are going, who they are going with, what they will be doing and the time they will be done. Homestay parents expect the same courtesy from their overseas student. It is extremely important that you let your homestay parents know your plans. This will avoid a lot of worry.

It is also polite to tell homestay parents in advance if you will not be home for dinner. Most parents set a time by which their children must return home, and also usually set a time for going to sleep. Some overseas students find this difficult because they usually stay up very late. Australians generally get up early in the mornings. Australian teenagers participate in a wide range of activities including, parties, using the computer, visiting friends and shopping.

#### 35.2. Mealtimes

#### **Breakfast**

You may be expected to make your own breakfast with food provided by the homestay family. In Australia, the typical breakfast can include;

- Cereal (a carbohydrate consisting of grains such as wheat, oats or corn) served with milk
- **Toast** (sliced bread that is heated in an electrical appliance called a toaster) with toppings such as peanut butter spread, Vegemite or cheese
- Eggs that are cooked and served with toast

Ask your homestay family what food is available for breakfast and ask them to show you how to prepare it. Let your homestay know if there are certain foods that you like or dislike so that they know what to buy when shopping. Please wake up early enough to allow yourself time to prepare a nutritious breakfast before leaving for school, and remember to clean up afterwards.

#### Lunch

It is most likely that you will be required to make and pack your own school lunch using food provided by the homestay. In Australia, it is common for lunches to consist of sandwiches (two slices of bread with fillings such as spreads, cooked meats or salads), something sweet like biscuits or cake, a piece of fruit and a cold drink. Sometimes families give students leftover food from dinner and it can be heated up using the microwave at school. Talk to your homestay family about the choice of foods available for lunches, and if you have any problems, please see your Homestay Coordinator at school.

#### Dinner

Dinner time varies depending on the age of the children living in the home and the hours the parent/s work until, but generally dinner is served anywhere between 5.30pm and 7.30pm. Food that is served for dinner varies greatly, however dinner usually consists of a kind of meat (such as chicken, fish, beef, lamb or pork), a variety of vegetables (potato, beans, peas, broccoli, carrots) and a serve of a carbohydrate (rice, pasta, potato, couscous or bread).

Food is usually served on an individual plate, rather than shared dishes in the centre of the table. People eat off their own plate. Generally, all members of the family sit to eat the meal together and talk about the day's events. It is important to participate in table conversation as this is an excellent chance for you to improve your conversational English and get to know your homestay family better.

Expected table manners

#### Do:

- Wait until everyone is seated before eating
- Eat with your mouth closed
- Make a positive comment on the meal.

#### Don't:

- Talk with your mouth full
- Eat noisily Try not to slurp your food
- Leave the table without asking, or thanking the cook.

Food customs vary greatly between cultures, so ask your homestay parent if you are unsure about what is expected at the dinner table. Eating dinner with your family should be an enjoyable experience. Remember, it is okay to ask for more food if you are still hungry.

### 36. Socialising with friends

Hopefully you will make many friends while you are in Australia, and want to go out with them on the weekends. Please be considerate of your host family and always ask for permission, let them know where you are and when you will be home. As a general rule, socialising should be limited to weekends, as week nights are for study and to spend with your host family. If friends ask you to stay over, discuss this with your host family. They may also allow you to have friends to stay, but remember not to inconvenience your host family by always having your friends in the house. Please ask your homestay parent before inviting friends over to your homestay.

Please remember to complete a travel form for overnight travel.

### 37. Communication

If you do not speak English well, you can still communicate by using the following;

- Use Google Translate or an electronic dictionary
- Draw a picture of what you want to say
- Use hand gestures or mime
- Ask another student to interpret for you.

Spend some time each day with your homestay family. You can do this by watching a TV show with them, helping with dinner preparation, asking questions about Australia or talking about your home country. Don't spend all of the time in your bedroom on the computer or phone. It is very important to make the effort to get to know your family and build a friendship with them. If you have difficulty communicating with your family, please see the Homestay Coordinator for some advice and guidance.

### 38. Digital Safety and Cyberbullying

In today's connected world, it's essential to be aware of the potential risks that come with using the internet. As an international student, you may encounter unfamiliar online platforms, and understanding how to protect yourself online is vital. Always be cautious when sharing personal information online—avoid sharing your address, phone number, or financial details on public forums or with people you do not know. Be mindful of online scams and phishing attempts, where fake websites or emails may try to steal your personal data. It's also important to use strong passwords and enable two-factor authentication where possible. Additionally, cyberbullying—any form of bullying or harassment that happens online—is taken seriously at our school. If you experience or witness cyberbullying, report it to a teacher or counsellor immediately. By staying informed and vigilant, you can help protect yourself and others in the digital world.

### 39. Road safety

Australian roads can be quite busy during peak time (mornings and afternoons). It is important to take care when crossing roads, and always cross at intersections with traffic lights and/or pedestrian crossing zones. In Australia we drive on the left-hand side of the road and as such, you will need to **look right**, **look left**, **and then look right again before crossing**.